

PROBLEM STATEMENT

The occurrence of serious accidents is still unacceptably high in the construction sector

(% of fatal and non-fatal accidents) Construction Transportation and storage Manufacturing Agriculture, forestry and fishing Wholesale and retail trade Administrative and support service activities Water supply; sewerage, waste management Public administration and defence Human health and social work activities Accommodation and food service activities Mining and quarrying Professional, scientific and technical activities Electricity, gas, steam and air conditioning supply Other service activities Education Information and communication Financial and insurance activities Arts, entertainment and recreation Real estate activities

Fatal and non-fatal accidents at work by NACE section, EU-27, 2018

Note: non-fatal (serious) accidents reported in the framework of ESAW are accidents that imply at least four full calendar days of absence from work. Ranked on the values for fatal accidents.

Source: Eurostat (online data codes: hsw n2 01 and hsw n2 02)

Activities of households as employers

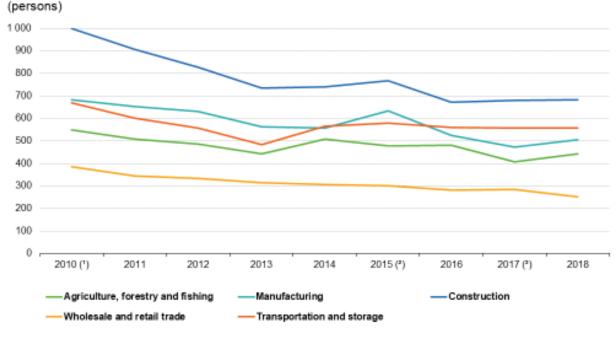
Activities of extraterritorial organisations and bodies

eurostat O

Non-fatal accidents

Fatal accidents

Development of fatal accidents at work for the five NACE sections with the highest risk levels, EU-27, 2010-2018

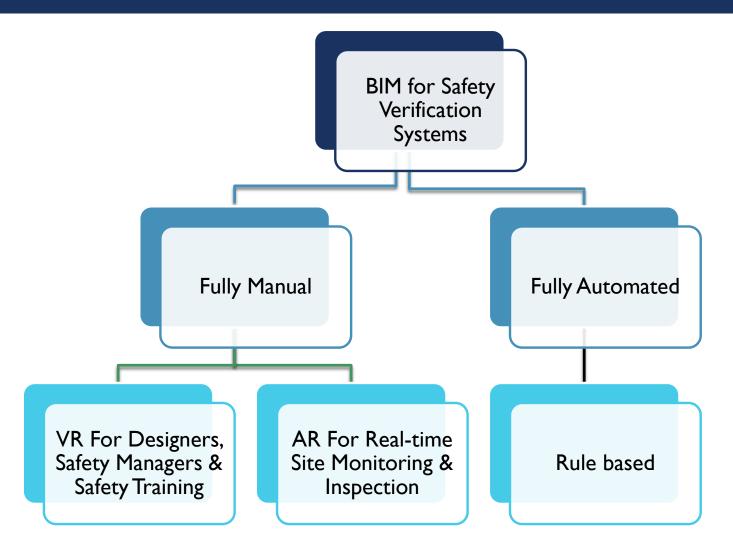


- (*) Estimates, except for agriculture, forestry and fishing and manufacturing.
- (2) Agriculture, forestry and fishing and wholesale and retail trade: low reliability. Manufacturing, construction and transportation and storage: estimates.
- (2) Low reliability.

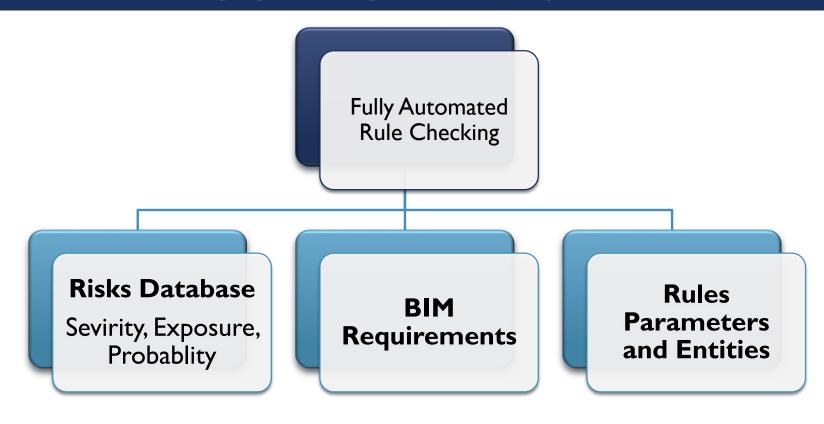
Source: Eurostat (online data code: hsw_n2_07)

eurostat 🔾

BIM FOR SAFETY VERIFICATION SYSTEM



FULLY AUTOMATED RULE CHECKING COMPONENTS



INPUT



BIM can provide models with necessary geometric and non-geometric information.



This work is based on construction safety prevention manuals:

- International Labour Organization (ILO)
- Directive 92/57/EEC, implementing minimum H&S requirements at temporary or mobile construction sites.



Using Immersive Interfaces will allow users to access BIM content and simulate site conditions before entering the worksite.








Falls

Formwork

SAFETY SCENARIOS


EXCAVATION AND TRENCHES





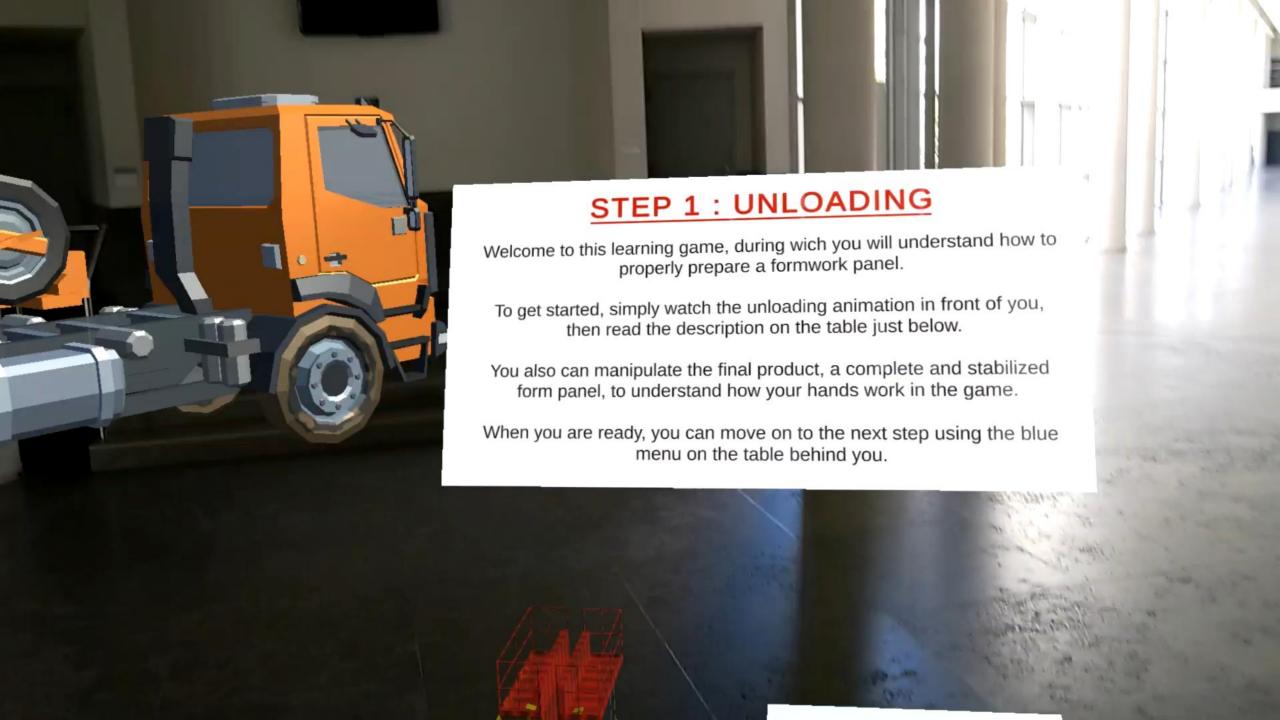
FALLS FROM HEIGHT





FORMWORK





THANK YOU FOR YOUR ATTENTION

